

AUSTRALIA, AUSTRIA, BELGIUM, BULGARIA, CANADA, CHINA, CZECHIA, FRANCE, GERMANY, GREAT BRITAIN, HUNGARY, INDIA, INDONESIA, ITALY, MALAYSIA, MEXICO, NETHERLANDS, PERU, POLAND, REPUBLIC OF KOREA, RUSSIA, SPAIN, SWITZERLAND, THAILAND, TUNISIA, TURKEY, USA, VIETNAM

KOBOLD Messring GmbH Nordring 22-24 D-65719 Hofheim/Ts. +49(0)6192 299-0 +49(0)6192 23398 info.de@kobold.com www.kobold.com

//05 - 2023

1

Z



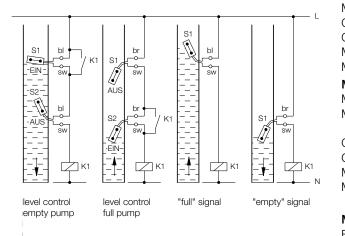
Application

Liquid levels can be easily monitored with the following float switch types.

Level control schemes can be implemented with at least two floats, whereby one operates as minimum contactor, and theother as maximum contactor. The switches are suited for applications where magnetic level switches are unsuitable due to the danger of the float jamming with dirt particles or deposits.

Depending on the shape of the float and the material used, extremely aggressive, hot, soiled or pasty media can also be monitored with float switches.

Application Examples



Description

The float comprises a hollow cylinder or a ball with integrated Reed contact or microswitch.

The switch is supplied as a changeover contact; it can be connected as a N/O contact or N/C contact as an option.

The contact switches when the liquid passes above or below the horizontal float position.

The switch point is set either by the side installation at the desired height, clamping at the desired level or when installed from the top weights attached to the cable.

Model Summary Model NSM

Reasonably-priced design Material: polypropylene Contact: microswitch Cable: Neoprene, silicone Max. temperature: 95°C Max. pressure: 3 bar

Model NSP

Ball or cylinder shape Material: Contact: Cable: Max. temperature: Max. pressure:

polypropylene microswitch TPK, silicone, FEP 85°C 2 bar

Model NAB

Reasonably-priced design Material: Contact: Cable: Max. temperature: Max. pressure:

polypropylene microswitch Neoprene 85°C 3.5 bar

Model NEC

Multichamber, practically unsinkable

Material:	polypropylene,
	option Hypalon
Contact:	microswitch
Cable:	Hypalon [®] coatii
Max. temperature:	85 °C
Max. pressure:	NEC: 3.5 bar
	NFC-HY [,] 4 bar

Hypalon[®] coating witch on[®] coating 3.5 bar C-HY: 4 bar

Model NST ...:

For hot, aggressive m	nedia
Material:	PTFE
Contact:	Reed contact
Cable:	PTFE or silicone with PTFE bellows
Max. temperature:	150°C
Max. pressure:	1 bar
Model NSE	
For hot, aggressive m	nedia

Material:	stainless steel 1.4571
Contact:	Reed contact
Cable:	silicone with stainless steel armour
Max. temperature:	150°C
Max. pressure:	15 bar

Contact protection relais

We recommend the use of contact protection relays with our float switches.

isolates float switch from high voltages

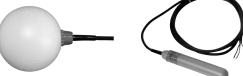
interval control for automatic filling or emtying of tanks

Model MSR 10:	1 changeover contact
Model MSR 20:	2 changeover contacts
Model MSR 11:	1 changeover contact, bi-stable

2023 1/05-



Model NSP...: Polypropylene



Application: Installation:	for liquids of all types; for example: soiled water, oil, weak acids or alkalis External, using a G1 cable gland. The float can be introduced into open vessels from the top. The switch point is set using a weight.
Float material:	polypropylene
Cable:	standard 4 m TPK cable (3 x 0.75 mm², thermoplastic rubber) optional: silicone, FEP cable
Max. pressure:	Model NSP-S: 1 bar Model NSP-K: 2 bar
Max. temperature:	560 °C (TPK cable) 585 °C (silicone/FEP cable)
Density of medium:	Model NSP-S: >0.9 kg/dm ³ Model NSP-K: >0.6 kg/dm ³
Contact:	changeover contact, connectable as N/C or N/O contact
Switch capacity:	max. 250 V_{AC} / 150 V_{DC} , 300 VA, 60 W 1 mA 1.5 A, 1 A at cos ϕ 0.7
Switch. Hysteresis:	approx. 25 mm (TPK), approx. 35 mm (FEP)
Switch angle:	approx. +12°/+3°
Protection:	IP68

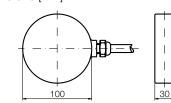
Model NSM ...: Polypropylene



Application:	reasonably-priced float switch for liquids such as greases, solvents, weak acids and alkalis
Installation:	from the top in open vessels
Material:	float: polypropylene cable gland: polyamide
Cable:	standard: 2 m neoprene option: silicone
Max. pressure:	3 bar
Max. temperature:	60 °C neoprene 95 °C silicone cable
Density of medium:	>0.6 kg/dm ³
Contact:	microswitch, function changeover contact
Switch capacity:	max. 250 V _{AC} , max. 6 A, min. 100 mA
Protection:	IP68
Hysteresis:	min. 140 mm, max. 500 mm

Dimensions [mm] NSM

Switch angle:



 $\pm 45^{\circ}$

Order Details (Example: NSM-02 NEO)

Model	Description
NSM-02 NEO	Standard: 2 m neoprene cable
NSM-YY SIL	Option: silicone cable

(Please specify cable length in writing)

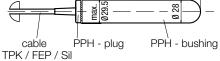
Order Details (Example: NSP-S W 04TPK)

Model	Design	Contact	Cable
			04TPK = 4 m TPK cable
	S = Stem form	$\mathbf{W} = changeover$	YYTPK = TPK cable, min. 2 m
NSP-	$\mathbf{K} = \text{Ball form}$	contact	YYSIL = Silicone cable, min. 2 m
			YYFEP = FEP cable, min. 2 m

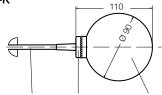
Order Details (Example: NSP-weights)

Model	Description
NSP-Beschwer	Bading weights
NSP-Anschl1PVC	PVC cable gland G1
NSP-Anschl2PVC	PVC cable gland G2
NSP-Anschl1MS	Brass cable gland G1
NSP-Anschl1VA	St. steel cable gland G1

Dimensions [mm] NSP-S ~155



NSP-K



cable PPH - bushing PPH - ball TPK / FEP / Sil

Minimum cable length*	
Cable type	Dimension X
ТРК	70 mm
SIL	80 mm
FEP	110 mm

* Minimum cable length from the last fixing point

1/05-2023





Description

The KOBOLD level switch model NAB is ideally suited for the level monitoring of liquids and for direct pump control by means of a mechanical switch with very high switch capacity 20 (8) A at 250 $\rm V_{AC}.$

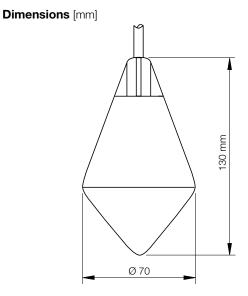
The NAB comprises a stable plastic housing made of polypropylene (PP) with neoprene cable of optional 3 or 10 m of length.

Areas of Application

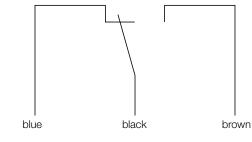
- Level control of liquids
- Empty monitoring
- Feed monitoring
- Direct pump control
- Low-cost version for OEM applications

Technical Details

loonnour Botano	
Float material:	Polypropylene (PP)
Cable material:	Neoprene
Length of cable:	3 and 10 m
Max. temperature:	85 °C
Max. pressure:	3.5 bar
Medium density:	0.51.15 kg/dm³
Contact:	Microswitch,
	changeover contact
Switch capacity:	20 A at resistive load
	8 A at inductive load
Power supply:	250 V _{AC} , 50 / 60 Hz
Weight:	approx. 1200 g for 10 m cable
Actuating angle:	110°
	(55° from the horizontal plane
	in both directions)
Protection:	IP 68 (cable ends may not be
	immersed under water at any
	time)
Optional:	Ballast weight:
	Loaded resin, 175 g or 250 g



Electrical Connection



NKF



Do not use a cable tie that could damage the cable and damage the device. The NKF (cable clamp) is an accessory that allows you to properly attach the electric cable to the desired height without hurting the cable.

Order Details (Example: NAB-W03)

Model	Description
NAB-W03	Changeover contact, 3 m cable
NAB-W10	Changeover contact, 10 m cable

Accessories NAS/NAB

Model	Description	Image
NAB-Beschwer	Ballast weight, loaded resin, 175 g	
NAS-NAB-BG250	Ballast weight, loaded resin, 250 g	
NKF	Cable clamp	Å



Description

The KOBOLD level switches of model NEC have been developed for level monitoring of liquids and for direct pump control for all industrial applications.

The float is supplied with a mechanical microswitch with very large switching capacity.

The NEC comprises a stable plastic housing made of polypropylene with a total of five cavities sealed back-to-back. The instruments are thus practically unsinkable even when physically damaged.

The level switches are available in following basic designs:

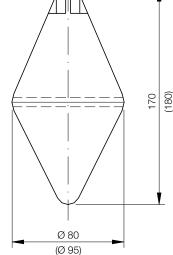
- NEC-930: polypropylene float with mechanical contact, 5 m Hypalon[®] cable
- NEC-HY930: float hypalon coated for aggressive media with mechanical contact, 5 m Hypalon[®] cable
- NEC-930N10: polypropylene float, with mechanical contact, 10 m Hypalon[®] cable

Technical Details

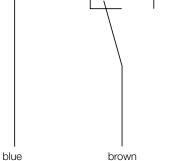
rechnical Details	
Float:	Double cone
Float material (standard model):	Polypropylene (PP)
Float material (HY model):	PP with Hypalon®-coating
Cable:	3 x 1 mm², Hypalon®
Contact:	microswitch, changeover contact 250 V _{AC} , 16 A resistive load, 6 A inductive load
Actuating angle:	±25° from the horizontal
Medium density:	NEC: 0,7-1,15 kg/dm ³ NEC-HY: 0,8-1,10 kg/dm ³
Max. pressure:	NEC: 3.5 bar; NEC-HY: 4 bar
Max. temperature:	85 °C
Protection:	IP 68 (cable ends may not be immersed under water at any time)

All level switches of model NEC are supplied complete with ballast weight.

Dimensions [mm]



Electrical Connection



Model

Float material / cable	
	 PP/5 m Hypalon[®] cable PP/10 m Hypalon[®] cable PP Hypalon[®] coated/ 5 m Hypalon[®] cable
	930N10

Accessories NEC

Order Details (Example: NEC-930)

Model	Description	Image
NKF	Cable clamp	8

1/05-2023

black



Model NST...: PTFE



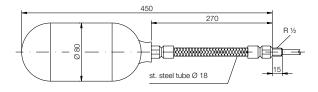
Application:	for hot, extremely aggressive or dirty liquids
Installation:	From inside with G ¹ / ₂ connection (model NST-B only) or from outside with G ² connection
Float material:	PTFE
Bellows:	PTFE (model NST-B only)
Cable:	Model NST-A: 2 m FEP cable
	Model NST-B: 2 m silicone or
	FEP cable
Max. pressure:	1 bar
Max. temperature:	150°C
Medium density:	0.79 kg/dm ³
Contact:	Reed contact, connectable
	as N/O or N/C
Switch capacity:	4250 V _{AC/DC}
	1 mA1 A, 60 VA
Switch. Hysteresis:	approx. 100 mm
Switch angle:	+20°/-20°
Protection:	IP 68

Model NSE ...: Stainless steel



Application:	for very aggress or hot liquids	sive, pasty
Installation:	from inside with or from outside	n G ½ connection with flange
Material:	Float: Armour: Wire mesh: Screwed fitting	stainless steel 1.4571 stainless steel 1.4404 stainless steel 1.4301 : stainless steel 1.4571
Cable:	2 m silicone ca with st. steel ar	ble, 270 mm of which mour, 1.4541
Max. pressure:	NSE-D: 6 bar NSE-K: 15 bar	
Max. temperature:	150°C	
Medium density:	>0.8 kg/dm³	
Contact:	Reed contact c	hange-over
	connectable as	N/O or N/C
Switch capacity:	4250 V _{AC/DC} 1 mA1A, 60	VA
Switch. Hysteresis:	approx. 100 mi	n
Switch angle:	+20°/-20°	
Protection:	IP 68	

Dimensions [mm] NSE-D

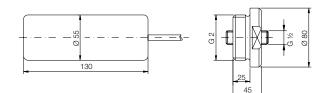


NST-A

NST-B

Dimensions [mm]

130



14

25

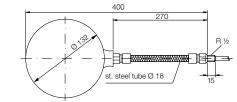
45

Order Details (Example: NST-AW 02 FEP)

~260

Model	Description
	AW 02 FEP = standard-design, 2 m FEP cable
NST-	BW 02 FEP = PTFE bellows, 2 m FEP cable
	BW 02 SIL = PTFE bellows, 2 m SIL cable
NST-Anschl. R50A	PTFE cable gland, G 2, for standard design
NST-Anschl. R50B	PTFE cable gland, G 2, for bellows

NSE-K



Order Details (Example: NSE-DW 02 SIL)

Model	Description
NSE-DW 02 SIL	Cylindrical float, 2 m silicone cable
NSE-KW 02 SIL	Ball float, 2 m silicone cable